

Family Safety Activity Book

for kids ages 5 to 8

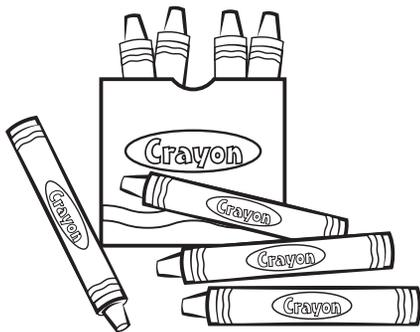


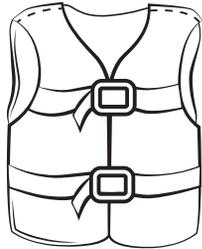
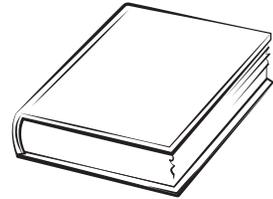



**SAFE
K:DS**
GRAND FORKS

**SAFE
K:DS**
WORLDWIDE®

Home Safety

Circle the things that are safe for kids.
Draw an X on the things that are *not* safe for kids.



Play Safety: Fill in the Blank

Fill in the blanks using the word bank to learn how to stay safe while you play.

1. Wait for an _____ before you play in or near water.
2. Learn how to _____ before going to the pool or the beach.
3. Wear a _____ when riding bikes, skates, skateboards and scooters.
4. It is not safe to play behind _____.
5. Stop, look _____, and left again before crossing the street.
6. _____ up every ride, every time.

cars

swim

adult

buckle


helmet

left, right




Spot the Differences: What Is Safe?

Circle the 6 things that are safe.



Spot the Differences: What Is Not Safe?

Draw an X over the 6 things that are not safe.



Get to School Safely Maze

Can you find your way through the maze to get to school safely?

START

Be safe! Cross the street at the crosswalk.

Watch for cars when the traffic light changes. Make eye contact with drivers before crossing.

BUS STOP

When you wait for the bus, stand three giant steps away from the curb.

Stop! Look left, right and left again before crossing the street.


Heads Up, Devices Down.

Buckle up every ride, every time.

Wear a properly fitted helmet on every ride.

FINISH

Buckle up every ride, every time.



Word Search

Circle the words you find from the list below. Words may appear horizontally, vertically, diagonally and may be spelled forward or backward.

BIKE
CROSSWALK
FAMILY
FIRE DRILL
HELMET

KIDS
LIFE JACKET
PEDESTRIAN
POOL
SAFETY

SCOOTER
SEAT BELT
SMOKE ALARM
SWIMMING
TOYS

Y	M	K	H	F	N	I	O	E	M	T	D	K	A
T	E	R	Y	L	I	M	A	F	I	O	W	I	Y
S	S	D	R	E	T	O	O	C	S	E	E	D	T
E	J	P	E	D	E	S	T	R	I	A	N	S	M
C	R	A	L	I	F	E	J	A	C	K	E	T	L
S	Y	O	T	I	E	S	S	R	A	T	H	S	A
O	L	O	O	P	S	A	E	O	N	A	L	S	T
G	N	I	M	M	I	W	S	B	E	A	L	E	K
T	Y	T	E	F	A	S	O	E	E	D	Y	A	E
E	S	T	K	E	A	B	I	K	E	L	O	T	T
E	I	F	I	R	E	D	R	I	L	L	R	B	B
T	S	M	B	A	T	B	S	T	E	M	L	E	H
E	E	E	K	L	A	W	S	S	O	R	C	L	R
M	R	A	L	A	E	K	O	M	S	E	S	T	E

For Families

Emergency Contact Information

Police, Fire Department or Ambulance: **9-1-1**

Poison Help Number: **1-800-222-1222**

Doctor: _____

Family Member: _____

Family Member: _____

Friend/Neighbor: _____

Helpful Resources

Safe Kids Grand Forks

www.safekidsgf.com

Safe Kids Worldwide

For tips on how to keep kids safe and to find a local coalition near you, visit www.SafeKids.org.

Safe Kids Ultimate Car Seat Guide

Visit www.SafeKids.org/guide for tips and videos on how to install car seats and booster seats.

Safe Kids Law Tracker

To find child safety laws in each state, visit www.SafeKids.org/state-law-tracker.

American Red Cross

Visit www.RedCross.org to sign up for first aid and CPR classes.

Over-the-Counter Medicine Safety

Visit www.scholastic.com/OTCMedSafety for resources on how to teach older kids about medicine safety.

